


Part of the Burckhardt Compression Group

PROGNOST®-NT

Machine Protection and Diagnostics for Predictive Maintenance







Confidence.

PROGNOST Systems provides the highest level of confidence. Our system is proven reliable and supports many global players in the refining, gas, and petrochemical industry for more than 30 years. Our team of experts is available 24/7 to provide consultations and system support.

PROGNOST®-NT Overview





PROGNOST[®]-SILver is a signal acquisition system designed for SIL 3 Machine Protection of all Rotating Equipment

Protection is based on vibration and other critical parameters such as dynamic rod/shaft position and dynamic pressure.

Signal plausibility checks help prevent false alarms and warnings

Specialized signal processing avoids false warnings caused by broken wires, loose sensors, and other electrical failures.

Automatic 10-minute ring buffer for detailed root cause analyses (RCA)

Continuously recorded uncompressed signal data of all connected sensors (hardwired and DCS connected) are available for detailed root cause analyses. This ring buffer is automatically saved in case of an alarm, at every start/stop, or can be user initiated.

Early Failure Detection

PROGNOST[®]-NT automatically recognizes changing machine operating conditions and adjusts the monitoring thresholds to avoid false warnings caused by variables such as changing pressure, speed, and vibration during different phases of production.

Reliable and useful piston rod position

Conventional monitoring methods use piston rod position measurements for wear monitoring purposes only. PROGNOST®-NT uses the dynamic piston rod position for a more reliable rider ring wear calculation and to monitor the mechanical condition of the piston rod, piston and crosshead connections.


Automated p-V diagram analyses

PROGNOST®-NT processes the online p-V diagram with dedicated analyses to optimize machinery performance and to detect leaks, such as suction/discharge valves, packing, or piston rings. Further, the system calculates dynamic piston rod loads to provide an early warning of overload.

Pattern recognition with fully integrated diagnostic database

Each PROGNOST[®]-NT system automatically generates and saves new damage patterns when component failures occur. All major failures are analyzed and integrated as failure patterns into the default systems' diagnostic database, along with more than 150 patterns derived from millions of operating hours.

Designed for all your monitoring tasks



PROGNOST[®]-SILver SIL 3 Machine Protection system



- Accurate, intelligent, and powerful machinery analyses and protection based on 30 years of experience
- Proven reliable with installations worldwide on all types of critical rotating equipment
- Global customer support and sales network
- 24/7 customer support capability
- Made in Germany

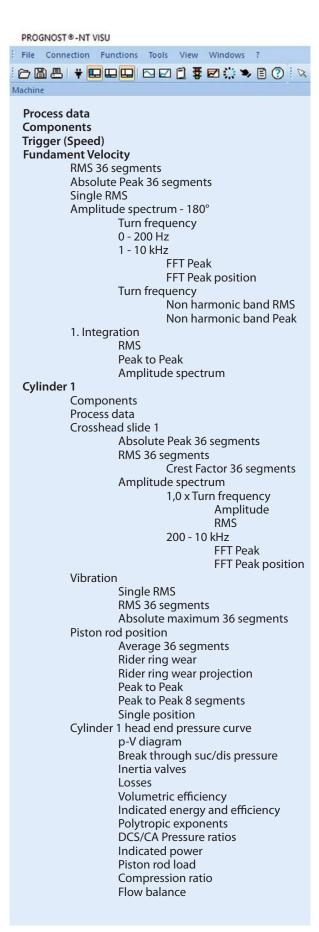


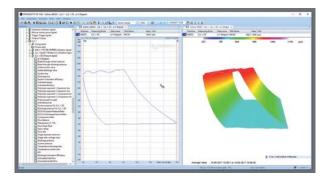
PROGNOST[®]-NT system in cabinet

- Online condition monitoring
- SIL 3 machine protection
- Automated diagnostics
- Failure pattern database for clear text messages
- Ring buffer


RECIPROCATING EQUIPMENT

275 analyses and views





Machine tree, p-V diagram, and p-V diagram trend



Machine status with sensor and alarm status

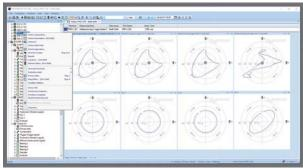


Crosshead vibration threshold setting per segment

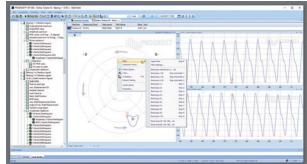
PROGNOST®-NT VISU

File Connection Functions Tools View Windows ? 🏱 🖀 뵨 🐺 🗖 🖳 🗖 🖸 🖸 🔁 💭 🗮 🕐 🔍 🗠 Machine Process data Components Trigger (Rotation speed) **Fundament Velocity** RMS 36 segments Absolute Peak 36 segments Single RMS Amplitude spectrum - 180° Turn frequency 0 - 200 Hz 1 - 10 kHz FFT Peak **FFT** Peak position Turn frequency Non harmonic band RMS Non harmonic band Peak 1. Integration RMS Peak to Peak Single absolute maximum **Drive power** Peak to Peak Single RMS Single arith. average **Bearing 1** Components Process data Shaft vibration Bearing 1 Shaft Orbit Peak to Peak Maximum displacement Sm Greatest value So Least value Su Static shaft position RMS Maximum shaft displacement Smax Angle of max. shaft displacement Vibration range Sppm Amplitude spectrum Orbit center displacement Orbit displacement angle Bearing 1 vertical vibration Single absolute maximum Single RMS Amplitude spectrum 1 - 10 x Turn frequency 0 - 200 Hz 1 kHz - 10 kHz FFT Peak **FFT** Peak position Power spectrum 1, Integration Amplitude spectrum 0,5 - 10 x Turn frequency Bearing 1 axial vibration Single absolute maximum Single RMS Amplitude spectrum

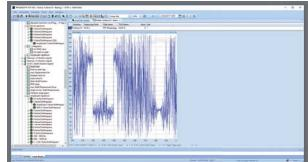
CENTRIFUGAL EQUIPMENT 188 analyses and views



Online shaft orbit




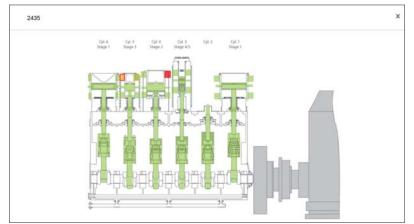
Filtering of shaft orbit



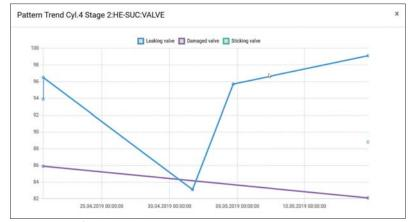
FFT phasing of orbit

PROGNOST® Cloud Dashboard





Machine Status showing affected components via color code (active failure patterns)



Pattern Trend of all related damage patterns

Diagnostic Messages	Q
14.05.2019 9:53 am	
Damage class: Sleeve Bearing, Correlation: 100%	
13.05.2019 3:34 pm	
Damage class: Sleeve Bearing, Correlation: 91%	
13.05.2019 3:32 pm	
Damage class: Sleeve Bearing, Correlation: 82%	

Diagnostic Messages history for the machine

Logbook	
14.05.2019 11:57 am	
Alert - Protection limits violated in the following segment(s) 30	
14.05.2019 11:56 am	
Alert for Protection limit segment canceled	
14.05.2019 11:54 am	
Alert - Protection limits violated in the following segment(s) 29	

Logbook with alarms, limit violations etc.

Machine Reports	
PROGNOST_semi-annual_report_2019-1_H2435-Rev.2.pdf	1
PROGNOST_semi-annual_report_2018-2_H2435-Rev.1.pdf	
PROGNOST_semi-annual_report_2018-1_H2435-Rev.2.pdf	

Library to store all Health Reports and other machine relevant documents

Let our experience help you!

.

The PROGNOST[®] Cloud Dashboard delivers the knowledge of more than 30 years experience in machine monitoring to you.

Benefit from our in-house vibration analyst expertise and the in-depth machinery comprehension demonstrated by our PROGNOST®-NT systems performing hundreds of analyses in realtime.

All this knowledge has been used to create the PROGNOST® Cloud Dashboard. Informative, customizable, worldwide and easy to use.

Modular software for varying degrees of protection and analysis needs





Protection Analyses

Visualizes and saves online and trend data to provide all information required for precise root cause analyses.

Early Failure Detection

Detects developing damage at an early stage while accounting for changing operating conditions to avoid false alarms.

Wear Monitoring

Provides wear trend plots for critical components, such as rider rings or packings.

Protection

Analyses

c

Rotating

Component Tracking

Wear

Monitoring

Process Data Analyses

Performance Optimization

Evaluates the efficiency of a compressor and its sealing elements with automated p-V diagram analyses.

Lubrication Monitoring

Monitors the flow rate of every individual lubrication point by trend analysis.

Process Data Analyses

Incorporates both inputs and outputs between the PRONGOST®-NT System and the DCS connection in order to have a comprehensive overview of all machinery values which can be trended over time.

Component Tracking

A tool for planning and tracking maintenance activities along with real-time component lifetime information.

PROGNOST Systems GmbH

Daimlerstr. 10 48432 Rheine Germany

+49 - 5971 - 808 19 0 info@prognost.com

PROGNOST Systems, Inc.

309 Ibis Street, Suite A Webster, TX 77598 USA

+1 - 281 - 480 9300 infousa@prognost.com

PROGNOST Machinery Diagnostics

Equipment and Services L.L.C

P.O. Box 29861 Abu Dhabi UAE

+971 - 56 - 499 83 59 infome@prognost.com

www.prognost.com